




With the exception of the colors and receiver, this *Island Wings* Select Rx-R edition is the same as the original Flyzone DHC-2 Beaver Rx-R. Mount the receiver as illustrated in this supplement and refer to the parts below whenever ordering replacement parts for the Island Wings edition.



1. Apply a strip of the softer, "loop" side of the included double-sided adhesive-back Velcro® strip to your receiver (not included) and a strip of the rougher, "hook" side inside the fuselage where shown.



- 2. Connect the elevator, ESC (throttle) and rudder servo wires to the corresponding receptacles in the receiver—each is labeled Ch. 2, 3 & 4 accordingly. Connect the included Y-connector into channel 1 (ailerons) and connect the flap and light wires to available auxiliary receptacles in the receiver.
- 3. Link your transmitter to your receiver.



4. Mount the receiver. Follow the instructions in the main instruction manual to finish assembling the Beaver.

ISLAND WINGS PARTS

FLZA6270 Tail Wheel Set

FLZA6545 FLZA6546 FLZA6547 FLZA6548 FLZA6550 FLZA6551 FLZA6551 FLZA6553 FLZA6554	Fuselage Set Wing Set Horizontal Stabilizer Vertical Stabilizer Main Landing Gear Cowl Float Set Float Brackets Hatch Set 3-1/2" [90 mm] Tundra Wheels
FLZA6555	Wing Strut Set
FLZA6556	Decal Sheet

DHC-2 de HAVILLAND BEAVER AND ISLAND WINGS PARTS

FLZA6272	12x6 Propeller
FLZA6273	Spinner
FLZA6274	Prop Adapter
FLZA6277	Water Rudders
FLZA6278	Wing Clips
FLZA6280	41-19-850 Motor
FLZA6281	40 Amp ESC
FLZA6283	Servo
FLZA6024	Flyzone LiPo Battery 3S 11.1V 1800mAh 20C
TACJ2600	Tactic TTX600 6Ch SLT 2.4GHz Radio System No Servos
TACL0624	Tactic TR624 6-Channel SLT 2.4GHz Receiver
GPMM3318	Great Planes AC/DC 3S LiPo Balancing Smart Charger