Spektrum Smart Charger Update instructions, Download Links and Change Log



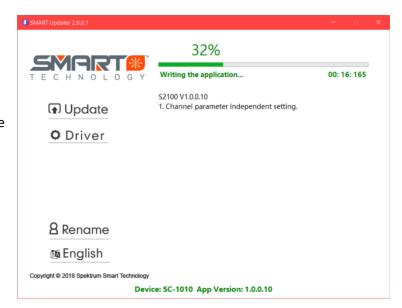
03- March - 2023

Items Needed to Perform Updates on your Spektrum Smart Charger

- ➤ A Windows Operating System PC (Windows 7 and up)
- > Spektrum SPMXCA100 Update Cable OR a USB to Micro USB cable
- ➤ Any Spektrum Smart Charger or the XBC100 Smart Checker

How to Perform Update - Step by Step Guide

- 1. See Page 2 Find the latest update download for your Smart device and click the link to download
 - a. Click the download icon in top right corner to download the .zip file
- 2. Once downloaded, please extract the .ZIP file to a location that you can easily find, we suggest the Desktop
- 3. Locate the SCU.exe file and open/execute
- 4. You will be presented with this screen
- 5. Plug in power to your Smart Charger
- Then plug in the XCA100 or USB Update cable into your PC and into the port on side of charger
- The lower portion of the screen will then display the Device and firmware version currently on your Smart Charger
- IF the included driver package fails to install download this alternative version HERE – XCA100 Driver



8. Click the **Update** button to install the update on your Smart Charger. A progress bar will appear on your computer screen and the screen/indicator on your Smart Charger will notify that an update is in progress.

Wait until the update is complete and enjoy!



Spektrum Smart Charger
Update instructions, Download Links and
Change Log
03- March - 2023



Latest Smart Charger Firmware Downloads

Smart AC powered chargers

S2200 Spektrum Smart S2200 AC Charger (SPMXC2010) - A: V1.0.0.21 B: V2.0.0.7 - Download
S1200 Spektrum Smart S1200 AC Charger (SPMXC2020) - A: V1.0.0.32 B: V2.0.0.11 - Download
S1100 Spektrum Smart G2 S1100 AC Charger (SPMXC2080) - A: V1.0.0.34 B: V2.0.0.11 - Download
S2100 Spektrum Smart G2 S2100 AC Charger (SPMXC2000) - V1.1.0.20 B: V2.0.0.7 - Download
S1400 Spektrum Smart S1400 AC Charger (SPMXC2040) - A: V1.0.0.33 B: V2.0.0.11 - Download
S155 Spektrum Smart S155 AC Charger, 1x55W (SPMXC2050) - V1.0.0.16 - Download
S2100 Spektrum Smart S2100 AC Dual Port Charger (SPMXC1010) - V1.1.0.17 - Download
S1100 Spektrum Smart S1100 AC Charger (SPMXC1080) - V1.0.0.32 - Download

Smart DC powered chargers

S1200 Spektrum Smart S1200 <u>DC</u> Charger (SPMXC1000) – V3.1.0.13 - <u>Download</u>

S1500 Smart S1500 DC Charger (SPMXC1050) – V1.1.0.10 - <u>Download</u>

S150 Smart S150 AC/DC Charger (SPMXC1070) – V1.0.0.28 - <u>Download</u>

S120 Spektrum Smart S120 USB-C Charger (SPMXC1020) – V1.0.2.4 and V1.0.0.17 - <u>Download</u>

Smart Checker

XBC100 Smart Checker (SPMXBC100) - V1.0.0.21 - Download

FIND ALL SMART DEVICE UPDATE FILES HERE (including some back logs if you wish to downgrade)



IT IS EXTREMELY IMPORTANT THAT YOU CHOOSE THE CORRECT FIRMWARE FOR THE CHARGER YOU ARE UPDATING! INSTALLING THE INCORRECT FIRMWARE WILL CUASE THE CHARGER TO BECOME INOPERABLE! ONE COMMON MISTAKE IS INSTALLING THE \$1200 AC FIRMWARE ON THE \$1200 DC, WHICH ARE 2 DIFFERENT MODELS.



Spektrum Smart Charger Update instructions, Download Links and Change Log

03- March - 2023



Smart Charger Firmware Change Logs

Please note – some firmware versions will have 2 available version numbers depending on your model's hardware specifications. For those models that have 2 different version numbers, they will be labeled Version A or B (ex. A: V1.0.0.21 B: 2.0.0.7). Functionally, these hardware and firmware variants are the same, but some of the internal components may be different depending on your version. The updater used for your Smart Charger will automatically recognize the hardware version and apply the correct update.

S2100 AC Smart Charger (SPMXC2000)

A: V1.0.0.20 B: V2.0.0.7

- Fixes bug that disabled charging of standard non-Smart NiMH batteries
- Fixes backlight bug caused by volume control
- Modified lower voltage NiMH charging
- Battery Firmware Update for Spektrum Smart G1 and G2 batteries
 - o This battery firmware update greatly decreases the energy consumption of the integrated Smart chip.
 - o To install battery updates -
 - 1) Update your Smart Charger
 - 2) Plug in your Smart battery while charger is powered on
 - 3) A prompt will appear advising there is an update for your battery
 - 4) Select Yes to install the update and wait for update to complete

S1100 AC Smart Charger (SPMXC2080)

A: V1.0.0.34 B: V2.0.0.11

- Fixes bug that disabled charging of standard non-Smart NiMH batteries
- Fixes backlight bug caused by volume control
- Modified lower voltage NiMH charging
- Battery Firmware Update for Spektrum Smart G1 and G2 batteries
 - This battery firmware update greatly decreases the energy consumption of the integrated Smart chip.
 - o To install battery updates
 - 1) Update your Smart Charger
 - 2) Plug in your Smart battery while charger is powered on
 - 3) A prompt will appear advising there is an update for your battery
 - 4) Select Yes to install the update and wait for update to complete

S2200 AC Smart Charger (SPMXC2010)

A: V1.0.0.21 B: V2.0.0.7

- Fixes bug that disabled charging of standard non-Smart NiMH batteries
- Fixes backlight bug caused by volume control
- Modified lower voltage NiMH charging
- Battery Firmware Update for Spektrum Smart G1 and G2 batteries
 - o This battery firmware update greatly decreases the energy consumption of the integrated Smart chip.
 - o To install battery updates -
 - 1) Update your Smart Charger
 - 2) Plug in your Smart battery while charger is powered on
 - 3) A prompt will appear advising there is an update for your battery



Update instructions, Download Links and Change Log



SMART #

03- March - 2023

4) Select Yes to install the update and wait for update to complete

V1.0.0.17

• Bug Fix – Balance lead disconnection error now works properly

V1.0.0.16

- Displays Battery and Charger temps in both F and C
- Added menu item: Auto Charge On/Off
- Expanded end voltage range for LiPo and LiHV battery types
 - o LiPo = 4.10V to 4.20V | LiHV = 4.18V to 4.35V

S1200 AC Smart Charger (SPMXC2020)

A: V1.0.0.32 B: V2.0.0.11

- Fixes bug that disabled charging of standard non-Smart NiMH batteries
- Fixes backlight bug caused by volume control
- Modified lower voltage NiMH charging
- Battery Firmware Update for Spektrum Smart G1 and G2 batteries
 - o This battery firmware update greatly decreases the energy consumption of the integrated Smart chip.
 - o To install battery updates -
 - 1) Update your Smart Charger
 - 2) Plug in your Smart battery while charger is powered on
 - 3) A prompt will appear advising there is an update for your battery
 - 4) Select Yes to install the update and wait for update to complete

V1.0.0.26

• Bug Fix – Balance lead disconnection error now works properly

V1.0.0.24

- Displays Battery and Charger temps in both F and C
- Added menu item: Auto Charge On/Off
- Expanded end voltage range for LiPo and LiHV battery types
 - o LiPo = 4.10V to 4.20V | LiHV = 4.18V to 4.35V

S1400 AC Smart Charger (SPMXC2040)

A: V1.0.0.33 B: V2.0.0.11

- Fixes bug that disabled charging of standard non-Smart NiMH batteries
- Fixes backlight bug caused by volume control
- Modified lower voltage NiMH charging
- Battery Firmware Update for Spektrum Smart G1 and G2 batteries
 - o This battery firmware update greatly decreases the energy consumption of the integrated Smart chip.
 - To install battery updates
 - 1) Update your Smart Charger
 - 2) Plug in your Smart battery while charger is powered on
 - 3) A prompt will appear advising there is an update for your battery
 - 4) Select Yes to install the update and wait for update to complete

V1.0.0.28

- Bug Fix Balance lead disconnection error now works properly
- Bug Fix 1S Battery charging now functions correctly

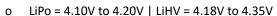
V1.0.0.26

- Displays Battery and Charger temps in both F and C
- Added menu item: Auto Charge On/Off
- Expanded end voltage range for LiPo and LiHV battery types



Update instructions, Download Links and Change Log





S1200 DC Smart Charger (SPMXC1000)

V3.1.0.13

- Fixes bug that disabled charging of standard non-Smart NiMH batteries
- Fixes backlight bug caused by volume control
- Modified lower voltage NiMH charging
- Battery Firmware Update for Spektrum Smart G1 and G2 batteries
 - This battery firmware update greatly decreases the energy consumption of the integrated Smart chip.
 - o To install battery updates -
 - 1) Update your Smart Charger
 - 2) Plug in your Smart battery while charger is powered on
 - 3) A prompt will appear advising there is an update for your battery
 - 4) Select Yes to install the update and wait for update to complete

V3.1.0.12

- Corrected Smart Auto Charging bug
- Improved low voltage tolerance in NiMH charging mode

V3.1.0.9

Bug Fix – Balance lead disconnection error now works properly

V3.1.0.8

- Displays Battery and Charger temps in both F and C
- Added menu item: Auto Charge On/Off
- Expanded end voltage range for LiPo and LiHV battery types
 - o LiPo = 4.10V to 4.20V | LiHV = 4.18V to 4.35V
- Added menu options to adjust Input Power Limit (Wattage) and Minimum Input Power (Voltage)
 - o Located in System Settings Menu
- Fixed Battery C rating bug
- Fixed Smart NiMH charging bug

V3.1.0.5

• G2 Battery Update will push to battery firmware if out of date

V3.1.0.4

- Updated Generation 2 (G2) user interface
- New features included with G2 Interface
 - o Automatic Start with Smart Batteries
 - o Estimated Charge Time Remaining
 - o Charge and Balance Smart G2 Batteries

S2100 AC Smart Charger (SPMXC1010)

V1.1.0.17

• Bug Fix – Balance lead disconnection error now works properly

V1.1.0.11

- Displays Battery and Charger temps in both F and C
- Added menu item: Auto Charge On/Off
- Expanded end voltage range for LiPo and LiHV battery types
 - o LiPo = 4.10V to 4.20V | LiHV = 4.18V to 4.35V
- Fixed Battery C rating bug
- Fixed Smart NiMH charging bug

V1.1.0.7

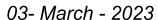
G2 Battery Update will push to battery firmware if out of date

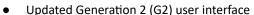
V1.1.0.3





Update instructions, Download Links and Change Log





- New features included with G2 Interface
 - o Automatic Start with Smart Batteries
 - o Estimated Charge Time Remaining
 - o Charge and Balance Smart G2 Batteries

S1500 DC Smart Charger (SPMXC1050)

V1.1.0.10

- Fixes bug that disabled charging of standard non-Smart NiMH batteries
- Fixes backlight bug caused by volume control
- Modified lower voltage NiMH charging
- Battery Firmware Update for Spektrum Smart G1 and G2 batteries
 - This battery firmware update greatly decreases the energy consumption of the integrated Smart chip.
 - o To install battery updates -
 - 1) Update your Smart Charger
 - 2) Plug in your Smart battery while charger is powered on
 - 3) A prompt will appear advising there is an update for your battery
 - 4) Select Yes to install the update and wait for update to complete

V1.1.0.9

- Corrected Smart Auto Charging bug
- Improved low voltage tolerance in NiMH charging mode

V1.1.0.6

• Bug Fix – Balance lead disconnection error now works properly

V1.1.0.5

- Displays Battery and Charger temps in both F and C
- Added menu item: Auto Charge On/Off
- Expanded end voltage range for LiPo and LiHV battery types
 - o LiPo = 4.10V to 4.20V | LiHV = 4.18V to 4.35V
- Added menu options to adjust Input Power Limit (Wattage) and Minimum Input Power (Voltage)
 - o Located in System Settings Menu
- Fixed Battery C rating bug

V1.1.0.3

• G2 Battery Update will push to battery firmware if out of date

V1.1.0.2

- Updated Generation 2 (G2) user interface
- New features included with G2 Interface
 - o Automatic Start with Smart Batteries
 - o Estimated Charge Time Remaining
 - o Charge and Balance Smart G2 Batteries





Update instructions, Download Links and Change Log



03- March - 2023

S1100 AC Smart Charger (SPMXC1080)

V1.0.0.32

- Displays Battery and Charger temps in both F and C
- Added menu item: Auto Charge On/Off
- Expanded end voltage range for LiPo and LiHV battery types
 - o LiPo = 4.10V to 4.20V | LiHV = 4.18V to 4.35V

V1.1.0.3

- G2 Battery Update will push to battery firmware if out of date
- Fixes G2 balance lead required error

V1.0.0.29

• Improved G2 UI and Time Remaining Calculations

S155 AC Smart Charger (SPMXC2050)

V1.1.0.16

Fixes bug that disabled charging of standard non-Smart NiMH batteries

V1.1.0.15

- Modified lower voltage NiMH charging
- Battery Firmware Update for Spektrum Smart G1 and G2 batteries
 - o This battery firmware update greatly decreases the energy consumption of the integrated Smart chip.
 - o To install battery updates -
 - 1) Update your Smart Charger
 - 2) Plug in your Smart battery while charger is powered on
 - 3) A prompt will appear advising there is an update for your battery
 - 4) Select Yes to install the update and wait for update to complete

V1.0.0.14

• Improved low voltage tolerance in NiMH charging mode

V1.0.0.12

Corrected the screen off bug when "Blacklight" changed to "Low"

S150 AC/DC Smart Charger (SPMXC1070)

V1.0.0.28

• NiMh mode only chargers Spektrum Smart NiMh batteries

V1.0.0.26

- Improved NiMH Charging Calculations
- G2 Battery Charging

S120 USB Powered Smart Charger (SPMXC1020)

V1.02.4 or V1.0.0.17 (depending on hardware version)

Improved low voltage tolerance in NiMH charging mode

V1.0.2.2

- Improved NiMH Charging Calculations
- G2 Battery Charging



Update instructions, Download Links and Change Log



03- March - 2023

XBC100 Smart Checker (SPMXBC100)

V1.0.0.19

- Now displays connected Smart Batteries Firmware Version on main dashboard
- Battery Firmware Update for Spektrum Smart G1 and G2 batteries
 - o This battery firmware update greatly decreases the energy consumption of the integrated Smart chip.
 - o To install battery updates -
 - 1) Update your Smart Checker
 - 2) Plug in your Smart battery while charger is powered on
 - 3) A prompt will appear advising there is an update for your battery
 - 4) Select Yes to install the update and wait for update to complete

V1.0.0.19

Displays Battery temps in both F and C

V1.0.0.18

- Fixed voltage miscalculation
- G2 Battery Update will push to battery firmware if out of date

